

CLEANSOURCE® PLUS SMS SINGLE MODULAR UPS

60Hz | 300kW | 480V FLYWHEEL TECHNOLOGY



CLEANSOURCE® PLUS SMS SINGLE MODULAR UPS

Overview

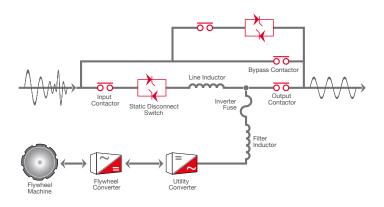
Active Power's Single Module System Flywheel UPS is the perfect combination of total cost of ownership, reliability and sustainability for any mission critical application.

Designed with highly predictable, battery-free energy storage, the Single Module System offers unmatched total cost of ownership for high availability organizations.


Parallel Online Architecture

The CLEANSOURCE® PLUS SMS is based on Active Power's Parallel Online Architecture which provides excellent isolation between input and output, while delivering Class 1 voltage regulation and dynamically cancelling effects of non-linear load harmonics.

This topology continuously provides online power protection to your data center, creating a clean sinusoidal output waveform and protecting critical operations against all 9 IEEE power disturbances in a power dense, reliable, and energy-efficient package.



FLYWHEEL TECHNOLOGY



- ► STORES 6.2 MJ OF ENERGY
- ► UP TO 2 MINS. OF RUN-TIME (LOAD DEPENDENT)
- ► WIDE OPERATING TEMPERATURE RANGE FROM 32°F TO 104°F
- ► HIGH DENSITY, HIGH EFFICIENCY DESIGN

KEY BENEFITS AND FEATURES

- **O** UP TO 98% EFFICIENT
- HALF THE SPACE OF LEGACY BATTERY-BASED UPS
- PARALLEL UP TO 8 SYSTEMS
- REDUNDANT FANS AND CONTROL POWER UNITS
- LOWER INSTALLATION COSTS
- LESS HEAT REJECTION
- LOWER COOLING REQUIREMENTS
- LOWER MAINTENANCE AND SERVICE
- COST-EFFECTIVE INSTALLATION

- COLOR LCD TOUCH SCREEN DISPLAY
- REMOTE MONITORING CAPABILITY
- BUILT-IN POWER FACTOR CORRECTION
- GENERATOR COMPATIBILITY
- O DUAL INPUT (OPTIONAL)
- INTEGRATED MAINTENANCE BYPASS OPTION
- SEISMIC PROVISIONS CONSULT FACTORY
- 20-YEAR DESIGN LIFE

40% TCO SAVINGS

PERMANENT ENERGY STORAGE UP TO 98% ENERGY-EFFICIENT

LESS EXPENSIVE TO INSTALL AND COMMISSION

12x

LESS LIKELY TO FAIL

MOST RELIABLE ENERGY STORAGE SYSTEM

MINIMIZE RISK AND DISRUPTION FROM MAINTENANCE AND REPLACEMENT

9XLESS CARBON EMISSIONS

OVER 40% LESS CARBON EMISSIONS OVER 20 YEARS TO HELP YOU ACHIEVE YOUR SUSTAINABILITY GOALS CLEANSOURCE® PLUS SMS combines a competitive initial cost with lower ongoing operational expense – up to 40% lower than traditional UPS over 20 years. The result is a dramatic TCO benefit for your application, with net savings.

► SUPERIOR ENERGY EFFICIENCY

Over 96% efficient at 40% load.

► REDUCED COOLING NEEDS

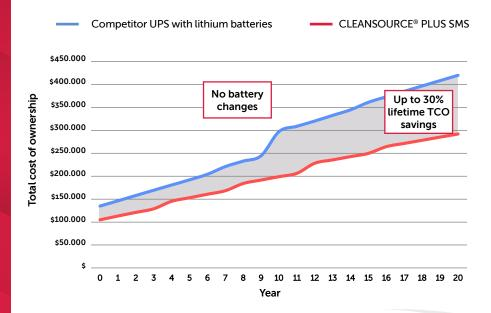
No need for dedicated cooling for batteries

▶ LOWER MAINTENANCE REQUIREMENTS

Routine annual check-up and bearing change every third year.

▶ NO BATTERY CHANGES

Integrated flywheel with 20-year life.



PRODUCT SPECIFICATIONS

RATING						
Maximum kVA		333				
Maximum kW		300				
INPUT						
Voltage ¹		480 VAC 3-phase, 3-wire plus ground				
Voltage Range		+10% / -15% (programmable)				
Frequency		60 Hz +/- 10% maximum (programmable) +/- 3% (default)				
Power Factor		0.99 at rated load and nominal voltage				
Harmonic Current	Linear load	<2% at 100% load				
Distortion	Non-linear³	<8% at 100% load				
Current - Nominal (480 VAC)		372A				
Current – Max. Continuous		450A				
Current – Max. Non Continuous		470A				
Surge Withstand		Meets IEEE 587/ANSI C62.41				
Walk-in		1 to 15 seconds (programmable)				
	Internal Back Feed Protection					
OUTPUT						
Voltage		480 VAC 3-phase, 3-wire plus ground				
Voltage Regulation	Steady State	+/-1% for +/-10% input				
	Flywheel Mode	+/-1% steady state				
	Transient	+/-1% within 50 mSec for 100% load step				
Voltage Distortion ³		<1% linear loads and <5% for 100% non-linear loads				
Inverter		PWM with IGBT switching				
Frequency		60Hz (mains synchronized) (normal operation +/- 0.2% free running)				
Slew Rate		Adjustable from 0.2Hz/second to 3.0Hz/second				
Current – Nominal (480 VAC)		400A				
Overload Capability-Mains Operation		Cont: 105% 10 min: <110%			<110% <125% <150% <200%	
UPS Load Efficiency – Energy Storage Online		25% 95.0%	50% 97.3%	75% 98.0%	100% 98.3%	

ENERGY STORAGI	Ξ				
Туре		Integrated Steel Flywheel spinning at 10,000RPM			
Flywheel Run Time (% Load)		100%: 75%: 50%: 25%:	20s 27s 39s 73s		
Flywheel Recharge	Гіте	<3 min (nominal) at 65kW			
GENERAL DATA					
Source Input		Single or Dual			
Parallel Capability		Yes, up to 8 systems			
Internal Static Bypass		Included			
Display		10-inch Color Touch Screen Graphical Display			
Withstand Capability ²		65kA			
Remote Monitoring		Yes (optional)			
External Customer Contacts		8 Input and 8 Outputs (programmable)			
Internal Maintenance Bypass		Yes (optional)			
ENVIRONMENTAL					
Audible Noise		<75 dBA at 1 meter			
Temperature	Operating	32 to 104° F (0 to 40°C)			
Temperature	Storage	-13 to 158° F (-25 to 70°C)			
Humidity		5% to 95% (non-condensing)			
Altitude		Up to 3,000ft (914m) 1.2°C derating for every 1,000ft above 3,000ft			
Emissions and Immunity		FCC Part 15 Class A, EN 62040-2			
Heat Rejection - Or	nline	5.2kW/17754BTU/hr			
PHYSICAL DATA					
Height		78.0in/1,981mm			
Width		58.6in/1,488mm			
Depth		34.1in/865mm			
Weight		4,598.8lbs/2,086kg			
Cable Entry		Top or Bottom			
SAFETY					
UL/cUL 1778 and CAN/CSA 22.2 No.107.1 Listed					



Active Power Inc. 2128 West Braker Lane, Austin, TX 78758 Part of the Piller Group.

www.activepower.com



¹From grounded WYE source, 4 wire optional

² Design per UL891

³EN 62040-3